



14.0 x 9.0 x 4.9 mm

Features

- Monostable
- Passes FCC part 68
- Ultra low profile, 4.90mm height
- · UL/CUL certified

c 711°us E197851



Contact Data*

Contact Arrangement	2C = DPDT, bifurcated contact	
Contact Rating	1A @ 30VDC, Resistive	
	.5A @ 125VAC, Resistive	

Contact Resistance	< 50 milliohms initial
Contact Material	AgPd stationary contact, Au plated
Maximum Switching Power	30W
Maximum Switching Voltage	250VAC, 220VDC
Maximum Switching Current	1A

Coil Data*

	oltage DC	Coil Resistance Ω +/- 10%	Pick Up Voltage VDC (max)	Release Voltage VDC (min)	Coil Power W	Operate Time ms	Release Time ms
Rated	Max		75% of rated voltage	10% of rated voltage			
3	3.9	64.3	2.25	0.3			
5	6.5	178	3.75	0.5			
6	7.8	257	4.50	0.6	.14	2	1
9	11.7	579	6.75	0.9			
12	15.6	1028	9.00	1.2			
24	31.2	2880	18.00	2.4	.20		

General Data*

Electrical Life @ rated load	200K cycles, average		
Mechanical Life	100M cycles, average		
Capacitance: between open contacts	0.4pF		
between coil & contacts	0.9pF		
between contact poles	0.2pF		
Dielectric Strength, Coil to Contact	1000V rms min. @ sea level initial		
Contact to Contact	1000V rms min. @ sea level initial		
Shock Resistance	500m/s ² for 11 ms		
Vibration Resistance	3mm double amplitude 10~40Hz		
Terminal (Copper Alloy) Strength	5N		
Operating Temperature	-40°C to +85°C		
Storage Temperature	-40°C to +155°C		
Solderability	260°C for 5 s		
Weight	1.5g		

^{*} Values can change due to the switching frequency, desired reliability levels, environmental conditions and in-rush load levels. It is recommended to test actual load conditions for the application. It is the user's responsibility to determine the performance suitability for their specific application. The use of any coil voltage less than the rated coil voltage may compromise the operation of the relay.

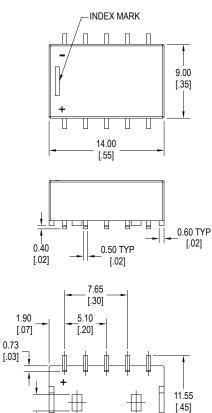


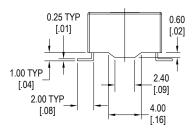
Ordering Information

1. Series	J850SM	2C	S	6VDC
J850SM				
2. Contact Arrangem 2C = DPDT	ent			
3. Sealing Option S = Sealed				
Operating Functio Blank = Monostab				
5. Coil Voltage 3VDC 5VDC 6VDC 9VDC 12VDC 24VDC				

Dimensions

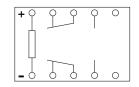
Units = mm

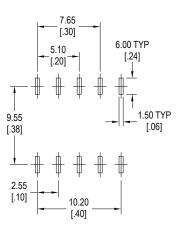




Schematics & PC Layouts

Bottom Views





10.20 [.40]